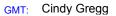


MONTHLY MEMBERSHIP PROGRESS REPORT

District 14 K

Results as of: 8/31/2016

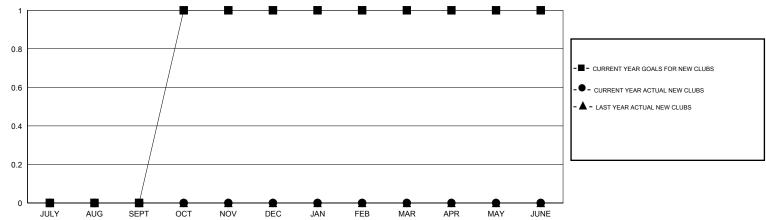


LOCATION PENNSYLVANIA

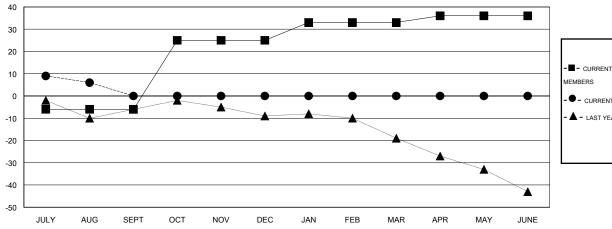
 $\mathsf{GMT}\;\mathsf{CA}\;1$

| Clubs RESULTS FOR 2016-2017 | | | | | Members | | | | |
|-----------------------------|------------------|-----------|------------------|------------------|-----------------------|--------------------|-------------------------------------|--------------------|------------------|
| | | | | | RESULTS FOR 2016-2017 | | | | |
| QUARTER | NEW CLUB GOAL | NEW CLUBS | DROPPED CLUBS | NET GAIN/LOSS | QUARTER | NEW MEMBER GOAL | CHARTER AND NEW MEMBERS ADDED | DROPPED MEMBERS | NET GAIN/LOSS |
| JULY/AUG/SEPT | 0 | 0 | 0 | 0 | JULY/AUG/SEPT | -6 | 16 | 10 | 6 |
| OCT/NOV/DEC | 1 | 0 | 0 | 0 | OCT/NOV/DEC | 31 | 0 | 0 | 0 |
| JAN/FEB/MAR | 0 | 0 | 0 | 0 | JAN/FEB/MAR | 8 | 0 | 0 | 0 |
| APR/MAY/JUNE | 0 | 0 | 0 | 0 | APR/MAY/JUNE | 3 | 0 | 0 | 0 |

GOALS AND ACTUAL NEW CLUBS CUMULATIVE



GOALS AND ACTUAL MEMBERS CUMULATIVE



ASSESSMENT DATA

| - CURRENT YEAR GOALS FOR NEW | | | | | |
|------------------------------|--|--|--|--|--|
| MEMBERS | | | | | |

CURRENT YEAR ACTUAL MEMBERS

- ▲ - LAST YEAR ACTUAL MEMBERS

| DROPPED CLUBS: 0 | |
|------------------|----|
| DROPPED MEMBERS | |
| DECEASED | 3 |
| CLUB CANCELLED | 0 |
| OTHER | 7 |
| TOTAL | 10 |

| 8 CLUBS OF 33 ADDED 1 OR MORE NEW MEMBERS | GENDER DISTRIBU MALE FEMALE | TION 646 (72.26%) 248 (27.74%) | |
|---|-------------------------------|--------------------------------------|-----|
| CLICK HERE FOR HEALTH | FAMILY UNIT MEMBERS | | 150 |

HEAD OF HOUSEHOLD

NON-HEAD OF HOUSEHOLD

72 78